Write your name here Surname		Other names			
In the style of: Edexcel GCSE	Centre Number	Candidate Number			
Mathematics A					

Mathematics A A* Type Questions 1H

Higher Tier

Extra topics that occur less frequently, for students working towards an A*

Paper Reference

1MA0/1H

You must have: Ruler graduated in centimetres and millimetres, protractor, pair of compasses, pen, HB pencil, eraser. Tracing paper may be used.

Total Marks

Instructions

- Use **black** ink or ball-point pen.
- **Fill in the boxes** at the top of this page with your name, centre number and candidate number.
- Answer **all** questions.
- Answer the questions in the spaces provided
 there may be more space than you need.
- Calculators must not be used.

Information

- The total mark for this paper is 100
- The marks for each question are shown in brackets
 use this as a quide as to how much time to spend on each question.
- Questions labelled with an asterisk (*) are ones where the quality of your written communication will be assessed.

Advice

- Read each question carefully before you start to answer it.
- Keep an eye on the time.
- Try to answer every question.
- Check your answers if you have time at the end.



1.	Solve the equation	<u>x</u> _	2	_	1
		$\overline{2}$	$\overline{x+1}$	_	J

.....

(Total 4 marks)



Q1

2. The diagram shows a solid wax cylinder.

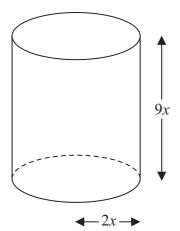


Diagram **NOT** accurately drawn

The cylinder has base radius 2x and height 9x.

The cylinder is melted down and made into a sphere of radius r.

Find an expression for r in terms of x.

(Total for Question 2 is 3 marks)



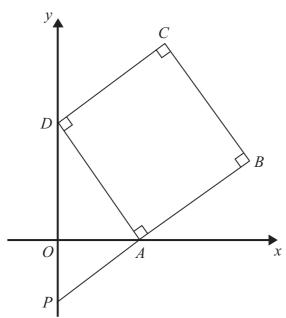


Diagram **NOT** accurately drawn

ABCD is a square.

P and D are points on the y-axis.

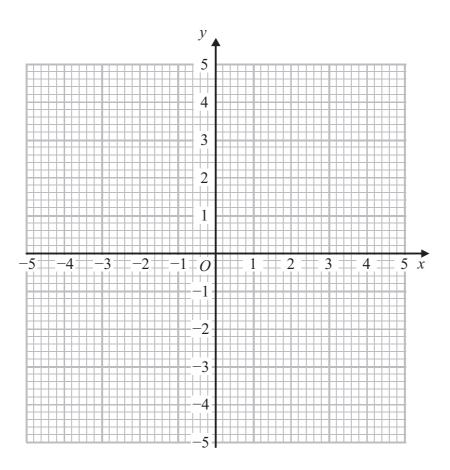
A is a point on the x-axis.

PAB is a straight line.

The equation of the line that passes through the points A and D is y = -2x + 5

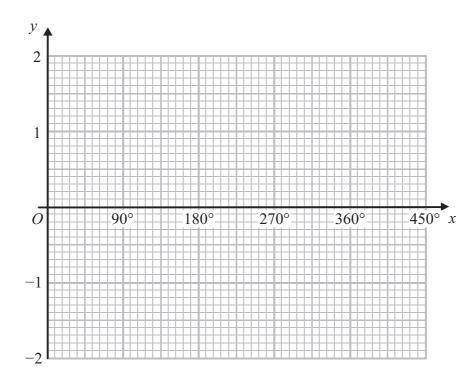
Find the length of *PD*.

(Total for Question 3 is 4 marks)



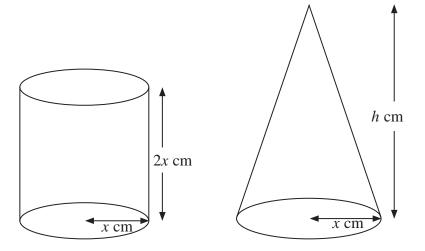
(a) On the grid, draw the graph of $x^2 + y^2 = 4$

(2)



(b) On the grid, sketch the graph of $y = \cos x$ for $0^{\circ} \leqslant x \leqslant 360^{\circ}$





Diagrams **NOT** accurately drawn

A cylinder has base radius x cm and height 2x cm.

A cone has base radius x cm and height h cm.

The volume of the cylinder and the volume of the cone are equal.

Find h in terms of x.

Give your answer in its simplest form.

h =Q5 (Total 3 marks)



$$\frac{1}{u} + \frac{1}{v} = \frac{1}{f}$$

$$u = 2\frac{1}{2}, \ v = 3\frac{1}{3}$$

(a) Find the value of f.

(3)

(b) Rearrange $\frac{1}{u} + \frac{1}{v} = \frac{1}{f}$

to make u the subject of the formula.

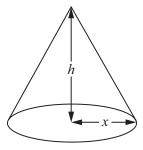
Give your answer in its simplest form.

.....

(2) Q6

(Total 5 marks)





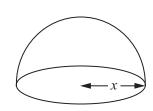


Diagram **NOT** accurately drawn

The diagram shows a solid cone and a solid hemisphere.

The cone has a base of radius x cm and a height of h cm.

The hemisphere has a base of radius x cm.

The surface area of the cone is equal to the surface area of the hemisphere.

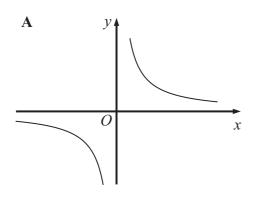
Find an expression for h in terms of x.

.....

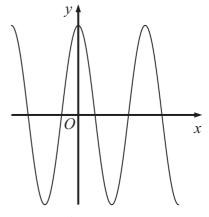
(Total 4 marks)

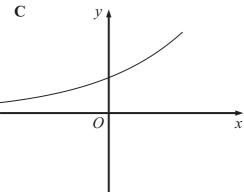


Q7

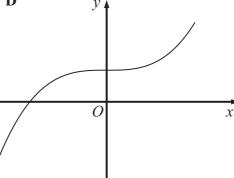


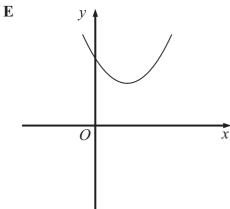
B

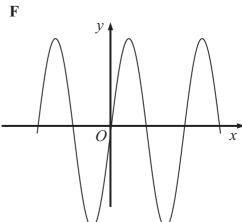




D







Each equation in the table represents one of the graphs A to F.

Write the letter of each graph in the correct place in the table.

Equation	Graph
$y = 4 \sin x^{\circ}$	
$y = 4 \cos x^{\circ}$	
$y = x^2 - 4x + 5$	
$y = 4 \times 2^x$	
$y = x^3 + 4$	
$y = \frac{4}{x}$	

Q8

(Total 3 marks)

9. Here is a shape *ABCDE*.

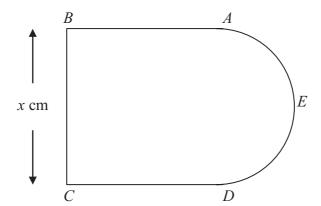


Diagram **NOT** accurately drawn

AB, BC and CD are three sides of a square.

BC = x cm.

AED is a semicircle with diameter AD.

The perimeter, P cm, of the shape ABCDE is given by the formula

$$P = 3x + \frac{\pi x}{2}$$

(a) Rearrange this formula to make x the subject.

(2)

	(Total 5 marks)
	(3)
	Olve your answer in its simplest form.
)	Find the exact value of <i>k</i> . Give your answer in its simplest form.

10. Express the recurring decimal 0.213 as a fraction.	
	010
(Total 3 marks)	Q10

Lots more free papers at www.bland.in

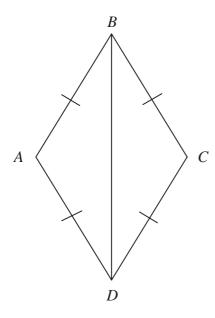


Diagram **NOT** accurately drawn

In the diagram, AB = BC = CD = DA.

Prove that triangle *ADB* is congruent to triangle *CDB*.

Q11

(Total 3 marks)



12.	Prove, using algebra, that the sum of two consecutive whole numbers is always an odd number.	
	(Total 3 marks)	

Lots more free papers at www.bland.in

13. The table shows information about the ages, in years, of 1000 teenagers.

Age (years)	13	14	15	16	17	18	19
Number of teenagers	158	180	165	141	131	115	110

Sophie takes a sample of 50 of these teenagers, stratified by age.

Calculate the number of 14 year olds she should have in her sample.

013
 VIJ

(Total 2 marks)

14. P is inversely proportional to V.

When
$$V = 8$$
, $P = 5$

(a) Find a formula for P in terms of V.

(b) Calculate the value of P when V = 2

.....

(1)

 $\Omega 14$

_ .

(Total 4 marks)



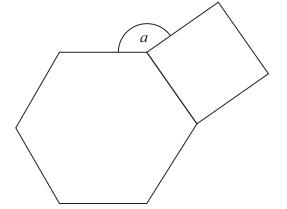


Diagram **NOT** accurately drawn

The diagram shows a regular hexagon and a square.

Calculate the size of the angle a.

